Molecules 2005, 10, 226-237



ISSN 1420-3049 http://www.mdpi.org

A Survey on the Reactivity of Phenyliodonium Ylide of 2-Hydroxy-1,4-Naphthoquinone with Amino Compounds

Konstantina Spagou, Elizabeth Malamidou-Xenikaki and Spyros Spyroudis*

Laboratory of Organic Chemistry, Chemistry Department, University of Thessaloniki, Thessaloniki 54124, Greece. Tel.: (+30) 2310-997833, Fax: (+30) 2310-997679

*Author to whom correspondence should be addressed; e-mail sspyr@chem.auth.gr

Received: 1 July 2004 / Accepted: 13 July 2004 / Published: 31 January 2005

Abstract: The phenyliodonium ylide of 2-hydroxy-1,4-naphthoquinone reacts with aminoesters, ureas, aminoalcohols and aminophenols in refluxing dichloromethane to afford good yields of indanedione 2-carboxamido compounds, that in solution exist in an enol-amide form. The same reactants in a copper-catalyzed reaction afford mainly the corresponding *N*-arylo compounds. Arylhydrazines are mainly oxidized by the ylide and arylation occurs only in a low yield.

Keywords: Phenyliodonium ylides, 2-hydroxy-1,4-naphthoquinone, aminoesters, ureas.

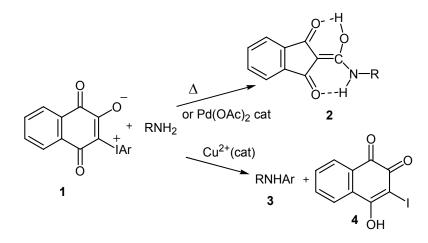
Introduction

Quinones bearing hydroxy groups on the quinone ring represent an interesting class within the quinone family. A great variety of these hydroxyquinones are found in nature [1] and almost all of them exhibit some kind of biological activity. Synthesis and reaction patterns of hydroxyquinones have been reviewed [2].

One of the most interesting properties of hydroxyquinones is the easy formation of aryliodonium ylides upon reaction with bis(acetoxy)iodoarenes [2]. These ylides (better considered as 1,4-zwitterionic compounds) are labile molecules which have found interesting applications in synthesis [3]. Recently we reported the reaction of aryliodonium ylides of 2-hydroxy-1,4-naphthoquinone (1) with amines [4]. In refluxing dichloromethane or under $Pd(OAc)_2$ catalysis at room temperature a ring contraction occurs and indanedione amides, stabilized in an unusual enol-amide form 2, are isolated in good yields. In contrast the copper-catalyzed reaction affords arylated amines 3 and

3-iodo-4-hydroxy-1,2-naphthoquinone (4), a rare example of an hydroxyquinone in *o*-tautomeric form (Scheme 1).

Scheme 1

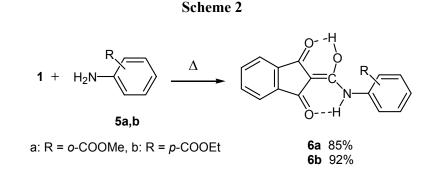


The thermal reaction proceeds through C_{quin} - I bond fission, Wolff-rearrangement of the resulting carbene to the corresponding dioxo ketene and reaction of the latter with the amino group. As for the Cu²⁺-catalyzed reaction we proposed [4] a reaction pathway involving the complexation of copper with 2-hydroxy-1,4-naphthoquinone (lawsone), formation of an intermediate iodane in an *o*-quinonic form and degradation of the latter to arylated amine and iodoquinone **4**. These findings prompted us to extend our studies on the reactivity of ylide **1** with other classes of amino compounds and we wish to report our results here.

Results and Discussion

Both thermal and Cu^{2+} -catalyzed reactions of 1 with different aminoesters were tried first, considering the importance of the aminoester moiety.

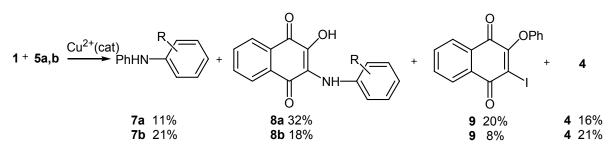
In refluxing CH_2Cl_2 equimolecular quantities of 1 and aromatic aminoesters, such as methyl anthranilinate (5a) and ethyl *p*-aminobenzoate (5b), afforded high yields of the corresponding carboxamide esters **6a**,**b** (Scheme 2).



Carboxamides **6** were isolated by simple filtration and all spectroscopic evidence is consistent with the enol-amide form presented in the scheme, a form which is stabilized by the two hydrogen bonds.

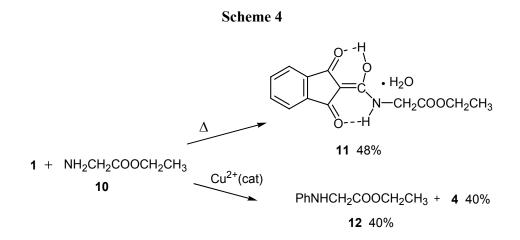
In contrast the Cu^{2+} -catalyzed reaction of ylide 1 with aminoesters 5 afforded, aside from the expected arylation products 7 and 3-iodo-4-hydroxy-1,2-naphthoquinone (4), the iodo ether 9 and the hydroxy amino-quinonic compounds 8. Ether 9 is the "normal" phenyl migration from iodine to oxygen product [4] and 8 is the result of direct attack of the amino group to carbon-3 of the quinonic ring with the simultaneous reductive elimination of iodobenzene (Scheme 3).

Scheme 3



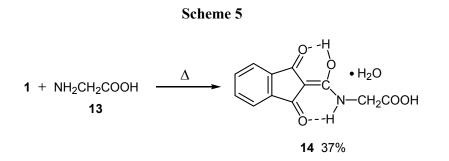
It must be noted that compounds of type 8 were not isolated from the reaction of 1 with amines and this difference in reactivity, as well as low yields of products 7, in our case can be explained by the weaker nucleophilicity of the amino group. The lower yield of 7a, compared to 7b, could be attributed to steric hindrance of the former.

The reaction of **1** with ethyl glycinate (**10**) followed the same reaction pathway affording the enol-amide derivative **11**, crystallized with one molecule of water (thermally) and the phenyl aminoester **12**, as well as iodoquinone **4**, (catalytically) (Scheme 4).



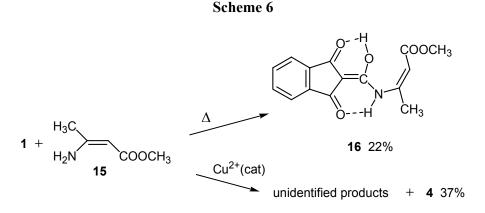
When the same reactions were repeated using the aminoacid **13**, instead of its ester, the results were not satisfactory. Although spectroscopic evidence indicates the formation of **14** (Scheme 5), it is very difficult to separate it from the considerable amount of unreacted amino acid **13**. This was achieved by repeated washings of the product with water but in this case hydrated **14** was obtained with simultaneous partial hydrolysis of the product. Moreover, the product exists in solution in

equilibrium with some other enolic form(s), perhaps due to its treatment with water. Nevertheless, the ¹H-NMR spectrum, characteristic ¹³C-NMR peaks (190.4 for C=O of the cyclopentane ring, 171.3 for the enolic carbon, 168.7 for the C=O of the acid, 97.5 for the ethylenic carbon of the ring) and a molecular peak at 247 all indicate the formation of **14**.



The corresponding Cu^{2+} -catalyzed reaction did not proceed at all, probably due to the known [5] chelation of copper ions with aminoacids, which leaves no available copper for complexation with the hydroxyquinone moiety.

Finally the thermal reaction of 1 with the methyl 3-aminocrotonate (15) afforded the enol-amide 16 in low yield. The Cu^{2+} -catalyzed reaction led to a complex mixture of products, difficult to separate and identify, although the isolation of iodoquinone 4 in 37% yield indicates the transfer of phenyl group to the enamino ester, analogously to the above reported reactions (Scheme 6).



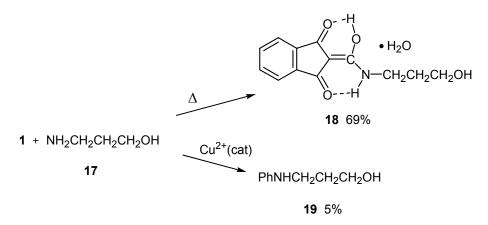
An interesting issue to address was the reactivity of the amino group in the presence of a hydroxy group in the molecule. For this reason the reactions of ylide 1 with an amino alcohol and an amino phenol were investigated.

Whereas the thermal reaction of 1 with 3-amino-propanol (17) afforded the expected enol-amide 18 (crystallized with one molecule of water) in a good yield, from the corresponding Cu^{2+} -catalyzed reaction only 5% of phenylamino-propanol 19 was isolated (Scheme 7). This low yield can again be attributed to a possible formation of a complex between 17 and copper ions.

It is also possible that the enol-amide **18** exists in solution (in $CDCl_3$ -DMSO-d₆) in equilibrium with other enolic forms (possibly with the participation of the free hydroxy group in hydrogen bonds) as indicated by the broad signals in the ¹H-NMR spectrum and an excess of small peaks in

the ¹³C-NMR, although the characteristic stronger peaks for all these types of compounds at 189.1, 161.5 and 94.1 ppm indicate that the proposed structure is the predominant one.

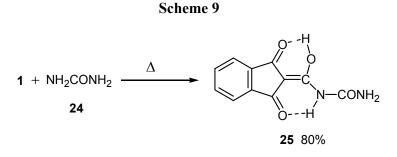
Scheme 7



In contrast both reactions of **1** with 3-aminophenol (**20**) worked reasonably well. The enol-amide **21** was isolated in a clean 93% yield from the thermal reaction and 3-phenylaminophenol (**23**) was the main product, in an overall 71% yield, of the Cu^{2+} -catalyzed reaction. It is interesting to note that a molecular complex **22** of 3-phenylamino-phenol (**23**) with iodine was eluted first from the column in 20% yield, followed by free **23** in 51% yield. Stable molecular complexes of iodine with electron rich aromatic rings is a well known class of compounds [6], although in our case the reaction pathway that produces molecular iodine is not at all clear. Finally the usual iodoquinone **4** was isolated in 55% yield (Scheme 8).

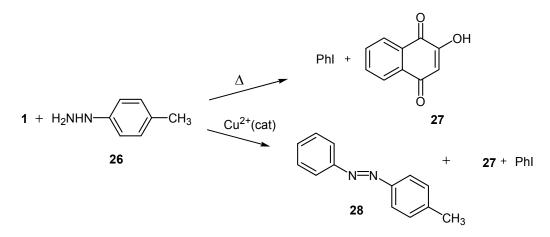
Scheme 8 Scheme 8 $1 + H_2N + OH + Cu^{2+}(cat) + H_2 + PhHN + OH + 4 55\%$ 22 20% 23 51%

Urea (24) also reacts with the intermediate dioxo ketene to afford the enol-amide 25 in 80% yield (Scheme 9). The corresponding Cu^{2+} -catalyzed reaction afforded a complex mixture of products impossible to separate.



Finally, the reactivity of 1 towards the hydrazine group was investigated. In this case the oxidation of hydrazine by ylide 1 is the main reaction pathway. *p*-Tolylhydrazine (26) reacts violently with 1, with vigorous gas evolution, undoubtedly N_2 , and the only isolable products were iodobenzene and lawsone (27). The same products, iodobenzene and lawsone, were also isolated from the copper-catalyzed reaction. In this case the isolation of small amounts (5-10% yield) of 4-methylazobenzene (28) indicates that arylation of *p*-tolylhydrazine occurs in a small extent and the resulting 1-phenyl-2-tolyl hydrazine is then oxidized to the corresponding azo compound 28.

Scheme 10



Conclusions

From the above survey two main conclusions can be drawn: first, various amino compounds react with the dioxo ketene produced by the thermal decomposition of ylide 1 to afford good to high yields of dioxo amides stabilized in their enolic form. Since the latter are easily isolable (by simple filtration) and preliminary experiments showed their convenient decomposition to the initial amino compounds, this reaction could be used for the protection of the amino group. This protection-deprotection scheme will be the subject of our next research efforts.

Second, the Cu^{2+} -catalyzed reaction leads to phenyl (or aryl if aryliodonium ylides are used) amino compounds but yields are generally not too high. Since some excellent methods for copperassisted arylation of amino compounds are reported ([5, 7] just to mention a few of the latest), this reaction may find limited synthetic application. On the other hand this reaction is of mechanistic interest and more has to be done in order to better understand the catalytic role of copper. This study could lead to higher yields of arylation products or different products such as the amino quinones **8**, isolated from the reaction of **1** with aromatic aminoesters.

Experimental

General

Melting points were determined on a Kofler hot stage apparatus and are uncorrected. ¹H-NMR and ¹³C-NMR were run on a Bruker AM 300 spectrometer (¹H-NMR at 300 MHz and ¹³C-NMR at 75 MHz, respectively) using TMS as internal standard. Mass spectra were recorded on a VG-TS 250 spectrometer at 70 eV. Elemental analyses were performed using a Perkin-Elmer 2400-II analyzer. Column chromatography was carried out on Merck silica gel 60 (30-270 mesh). Ylide **1** was prepared from lawsone and (diacetoxy)iodobenzene [3a].

General procedure for the thermal reaction of **1** with amino compounds.

Ylide 1 (1 mmol) and the appropriate amino compound (1 mmol) were suspended in CH_2Cl_2 (16 mL) and the suspension was refluxed for 4-5 hours until complete decomposition of 1 (either a clear solution resulted or a change in the colour of the solid from orange to yellow, depending on the solubility of the product). Any solid was filtered, the filtrate (or the initial clear solution) was concentrated to one third of its volume and the resulting solid was combined with the first solid and washed repeatedly with small portions of CH_2Cl_2 .

General procedure for the copper-catalyzed reaction of 1 with amino compounds.

Ylide 1 (1 mmol), the appropriate amino compound (1 mmol) and $Cu(CF_3SO_3)_2$ (20 mg, 5 mole %) were suspended in CH_2Cl_2 (16 mL) and the suspension was stirred at room temperature for 2-3 days till the complete disappearance of 1. Small quantities of solids were filtered off, the resulting solution was concentrated and chromatographed on a column (silica gel, gradient of hexanes-ethyl acetate gradually increasing from 4:1). The first fraction was always a small amount of iodobenzene. Pure ethyl acetate with a few drops of methanol were necessary in order to elute the red iodoquinone 4.

Reaction with methyl 2-aminobenzoate (5a) and ethyl 4-aminobenzoate (5b)

<u>Thermal reaction</u>. From the reaction with **5a** methyl 2-{[(1,3-dioxo-1,3-dihydro-2H-inden-2-ylidene)-(hydroxy)methyl]amino}benzoate (**6a**) was isolated in 85% yield, mp 156-159 °C; ¹H-NMR (CDCl₃): δ 12.00 (s, 1H), 8.46 (d, J=8.6 Hz, 1H), 8.12 (d, J=7.9 Hz, 1H), 7.74-7.67 (m, 1H), 7.67-7.54 (m, 5H), 7.21 (t, J=7.6 Hz, 1H), 4.12 (s, 3H); ¹³C-NMR (CDCl₃): δ 192.4, 189.4, 167.4, 165.9, 138.7, 137.1, 136.5, 134.0, 133.7, 132.0, 131.5, 124.1, 122.3, 121.4, 117.9, 98.1, 52.8; MS m/z: 323 (M⁺, 18), 172 (10), 151 (100), 119 (87); Anal. Calcd for C₁₈H₁₃NO₅: C, 66.87; H, 4.05; N, 4.33. Found: C, 66.43; H, 4.11; N, 4.17.

From the reaction with **5b** *ethyl* 4-{[(1,3-dioxo-1,3-dihydro-2H-inden-2-ylidene)(hydroxy)methyl]amino}benzoate (**6b**) was isolated in 92% yield. Mp 151-154 °C; ¹H-NMR (CDCl₃): δ 9.57 (brs, 1H), 8.07 (d, J=8.5 Hz, 2H), 7.70-7.52 (m, 7H), 4.38 (q, J=7.0 Hz, 2H), 1.41 (t, J=7.0 Hz, 3H); ¹³C-NMR (CDCl₃): δ 191.6, 190.5, 165.9, 140.2, 137.0, 133.7, 133.4, 131.0, 127.0, 122.4, 121.7, 119.9, 97.6, 61.1, 14.4; MS m/z: 337 (M⁺, 15); Anal. Calcd for C₁₉H₁₅NO₅: C, 67.65; H, 4.48; N, 4.15. Found: C, 67.45; H, 4.34; N, 3.88.

<u>Copper-catalyzed reaction</u>. From the reaction with **5a** the following compounds were isolated (in order of elution): 2-phenoxy-3-iodo-1,4-naphthoquinone (**9**) [4] in 20% yield, methyl 2-phenyl-aminobenzoate (**7a**) in 11% yield, mp 57-58 °C, lit. [8] mp 58-59 °C; ¹H-NMR (CDCl₃): δ 9.46 (s, 1H), 7.96 (d, J=8.5 Hz, 1H), 7.38-7.23 (m, 6H), 7.09 (t, J=7.5 Hz, 1H), 6.73 (t, J=7.5 Hz, 1H), 3.90 (s, 3H); MS m/z: 227 (M⁺, 100), 196 (87), 167 (95); methyl 2-*[(3-hydroxy-1,4-dioxo-1,4-dihydro-2-naphthalenyl)-amino]benzoate* (**8a**) in 32% yield, mp 149-152 °C; ¹H-NMR (CDCl₃): δ 9.88 (s, 1H), 8.14-8.02 (m, 2H), 7.96 (d, J=7.9 Hz, 1H), 7.73-7.63 (m, 2H), 7.44 (t, J=7.0 Hz, 1H), 7.33 (brs, 1H), 6.95 (t, J=7.3 Hz, 1H), 6.76 (d, J=8.6 Hz, 1H), 3.94 (s, 3H); ¹³C-NMR (CDCl₃): δ 182.0, 180.1, 168.4, 141.9, 138.8, 134.0, 133.8, 132.8, 131.3, 130.8, 130.1, 126.9, 126.1, 123.5, 120.3, 120.2, 116.0, 52.2; MS m/z: 323 (M⁺, 47), 263 (70), 151 (88), 119 (100); Anal. Calcd for C₁₈H₁₃NO₅: C, 66.87; H, 4.05; N, 4.33. Found: C, 66.51; H, 4.22; N, 4.42 and finally, *3-iodo-4-hydroxy-1,2-naphthoquinone* (**4**) [4] in 16% yield.

From the reaction with **5b** the following compounds were isolated (in order of elution): **9** [4] in 8% yield, *ethyl 4-phenylaminobenzoate* (**7b**) in 21% yield, mp 95-98 °C; ¹H-NMR (CDCl₃): δ 7.92 (d, J = 8.9 Hz, 2H), 7.32 (t, J=7.9 Hz, 2H), 7.16 (d, J= 7.3 Hz, 2H), 7.05 (t, J=7.3 Hz, 1H), 6.98 (d, J = 8.9 Hz, 2H), 6.11 (brs, 1H), 4.33 (q, J=7.0 Hz, 2H), 1.37 (t, J=7.0 Hz, 3H); ¹³C-NMR (CDCl₃): δ 166.6, 148.0, 141.0, 131.4, 129.5, 127.7, 123.0, 120.3, 114.6, 60.5, 14.4; MS m/z: 241 (M⁺, 100), 213 (48), 196 (66), 167 (66); Anal. Calcd for C₁₅H₁₅NO₂: C, 74.67; H, 6.27; N, 5.81. Found: C, 74.35; H, 6.16; N, 5.80; *ethyl 4-[(3-hydroxy-1,4-dioxo-1,4-dihydro-2-naphthalenyl)-amino]benzoate* (**8b**) in 18% yield, mp 223-226 °C; ¹H-NMR (CDCl₃/DMSO-d₆): δ 9.11 (br, 1H), 8.11-8.03 (m, 2H), 7.93 (d, J=8.5 Hz, 2H), 7.74-7.66 (m, 2H), 7.22 (brs, 1H), 6.92 (d, J=8.5 Hz, 2H), 4.34 (q, J=7.3 Hz, 2H), 1.38 (t, J=7.3 Hz, 3H); ¹³C-NMR (CDCl₃/DMSO-d₆): δ 181.1, 179.0, 165.3, 144.4, 141.4, 132.6, 130.1, 129.6, 128.8, 125.2, 124.9, 123.3, 121.1, 117.4, 59.3, 13.4; MS m/z: 337 (M⁺, 100), 309 (18), 292 (25), 264 (30), 120 (33), 104 (38); Anal. Calcd for C₁₉H₁₅NO₅: C, 67.65; H, 4.48; N, 4.15. Found: C, 67.39; H, 4.29; N, 4.03, and finally, compound **4** [4] in 21% yield.

Reaction with ethyl glycinate (10)

<u>Thermal reaction</u>. From the reaction with **10** *ethyl* 2-{[(1,3-dioxo-1,3-dihydro-2H-inden-2-ylidene)(hydroxy)methyl]amino}acetate (**11**) was isolated in 48% yield, mp 124-126 °C; ¹H-NMR (CDCl₃/DMSO-d₆): δ 8.59 (brs, 1H), 7.67-7.50 (m, 4H), 6.11 (br, 1-3H, H₂O), 4.22 (q, J=6.7 Hz, 2H), 4.19 (s, 2H), 1.30 (t, J=6.7 Hz, 3H); ¹³C-NMR (CDCl₃/DMSO-d₆): δ 189.8, 167.5, 165.5, 136.5, 131.6, 119.8, 94.0, 60.1, 39.8, 12.9; MS m/z: 276 (M⁺+1, 87), 275 (M⁺, 77), 229 (26), 202 (32), 173 (100), 104 (56), 89 (65); Anal. Calcd for C₁₄H₁₃NO₅·H₂O: C, 57.34; H, 5.15; N, 4.78. Found: C, 57.09; H, 4.91; N, 4.95.

<u>Copper-catalyzed reaction</u>. From the reaction with **10** the following compounds were isolated (in order of elution): *Ethyl N-phenylglycinate* (**12**) [9] in 40% yield, oil; ¹H-NMR (CDCl₃): δ , 7.19 (t, J =7.7 Hz, 2H), 6.74 (t, J=7.7 Hz, 1H), 6.61 (d, J=8.3 Hz, 2H), 4.24 (q, J=7.0 Hz, 2H), 4.26 (brs, 1H, overlapping), 3.89 (s, 2H), 1.29 (t, J=7.0 Hz, 3H); ¹³C-NMR (CDCl₃): δ 171.1, 147.0,129.3, 118.2, 113.0, 61.3, 45.9, 14.2 and compound **4** [4] in 40% yield.

Reaction with glycine (13)

<u>*Thermal reaction.*</u> Ylide **1** (1 mmol) and glycine (**13**, 1 mmol) in CH₂Cl₂ (16 mL) was refluxed for 10h. The resulting solid (150 mg) was filtered and washed twice with small amounts of water to afford $2-\{[(1,3-dioxo-1,3-dihydro-2H-inden-2-ylidene)(hydroxy)methyl]amino\}acetic acid ($ **14** $) in 37% yield, mp 188-191 °C; ¹H-NMR (CDCl₃/DMSO-d₆): <math>\delta$ 8.83 (brs, 1H), 8.49 (brs, 1H), 7.90-7.63 (m, 2H), 7.32-7.58 (m, 3H), 3.99 (s, 2H); ¹³C-NMR (CDCl₃/DMSO-d₆), selected peaks: δ 190.4, 171.3, 168.7, 97.5, 39.9; MS m/z: 247 (M⁺, 35), 173 (60), 146 (75); Anal. Calcd for C₁₂H₉NO₅•H₂O: C, 54.34; H, 4.18; N, 5.28. Found: C, 54.77; H, 3.95; N, 5.55.

Reaction with methyl 3-aminocrotonate (15)

<u>Thermal reaction</u>. From the reaction with **15** methyl (*Z*)- $3-\{[(1,3-dioxo-1,3-dihydro-2H-inden-2-ylidene)(hydroxy) methyl]amino}-2-butenoate ($ **16** $) was isolated in 22% yield, mp 148-151 °C; ¹H-NMR (CDCl₃/ DMSO-d₆): <math>\delta$ 12.07 (s, 1H), 7.46-7.37 (m, 5H), 4.68 (s, 1H), 3.64 (s, 3H), 2.41 (s, 3H); ¹³C-NMR (CDCl₃/DMSO-d₆): δ 189.6, 166.1, 154.6, 138.5, 130.1, 118.3, 99.0, 92.3, 49.3, 23.0; MS m/z: 287 (M+, 7), 255 (8), 189 (30), 172 (73), 115 (88), 84 (100). No satisfactory elemental analysis could be obtained.

<u>Copper-catalyzed reaction</u>. The copper-catalyzed reaction gave a complicate mixture of products. The only isolable product was iodoquinone **4** in 37% yield.

Reaction with 3-aminopropanol (17)

<u>Thermal reaction</u>. From the reaction with **17** *ethyl* 2-{*hydroxy[(3-hydroxypropyl)amino]-methylene*}-*1H-indene-1,3(2H)-dione* (**18**) was isolated in 69% yield, mp 131-134 °C; ¹H-NMR (CDCl₃/DMSOd₆): δ 8.46 (brs, 1H), 8.07 (br,1H), 7.49-7.30 (m, 4H), 4.17 (br, 1H), 3.82-3.30 (m, 2H, overlapping with DMSO), 3.18-2.92 (m, 2H) 2.12-1.76 (m, 2H); MS m/z: 247 (M⁺, 16), 173 (35), 146 (20), 74 (100); Anal. Calcd for C₁₃H₁₃NO₄·H₂O: C, 58.86; H, 5.70; N, 5.28. Found: C, 59.01; H, 5.52; N, 5.46.

<u>Copper-catalyzed reaction</u>. The only isolable product was *3-phenylamino-propanol* (19) [10] in 5% yield, oil.; ¹H-NMR (CDCl₃): δ, 7.19 (t, J=7.9 Hz, 2H), 6.73 (t, J=7.5 Hz, 1H), 6.66 (d, J=7.9 Hz, 2H), 3.83 (t, J=6.0 Hz, 2H), 3.42-3.20 (m, 2H), 2.34 (brs, 2H), 2.00-1.83 (m, 2H); MS m/z: 151 (M⁺, 20), 106 (100), 93 (17), 77 (30).

Reaction with 3-aminophenol (20)

<u>*Thermal reaction*</u>. From the reaction with **20** *2-[hydroxy(3-hydroxyanilino)methylene]-1H-indene-1,3(2H)-dione* (**21**) was isolated in 93% yield, mp 213-215 °C; ¹H-NMR (CDCl₃/DMSO-d₆): δ 10.20 (brs, 1H), 8.45-7.75 (m, 6H), 7.43 (t, J=8.2Hz, 1H), 7.38 (s, 1H), 7.23 (d, J=7.9 Hz, 1H), 6.88 (d, J= 7.3 Hz, 1H); ¹³C-NMR (CDCl₃/DMSO-d₆): δ 188.2, 161.9, 156.1, 135.5, 135.1, 131.3, 127.8, 119.3, 110.2, 109.8, 106.3, 94.9; MS m/z: 281 (M⁺, 14), 172 (27), 109 (100); Anal. Calcd for C₁₆H₁₁NO₄: C, 68.32; H, 3.94; N, 4.98. Found: C, 68.27; H, 3.90; N, 4.73.

<u>Copper-catalyzed reaction</u>. From the reaction with **20** the following compounds were isolated (in order of elution): *3-Phenylaminophenol*· I_2 (**22**) in 20% yield, mp 69-73 °C; ¹H-NMR (CDCl₃): δ , 7.55 (d, J=8.4 Hz, 1H), 7.37-7.23 (m, 2H), 7.18-7.05 (m, 3H), 6.98 (t, J=6.8 Hz, 1H), 6.72 (s, 1H), 6.41 (d, J=8.4 Hz, 1H), 5.70 (brs, 1H), 5.20 (brs, 1H); ¹³C-NMR (CDCl₃): δ 155.6, 146.0, 141.9, 138.3, 129.5, 122.3, 118.9, 111.8, 103.1; MS m/z 312 (M+I, 5), 311 (M⁺+ I, 14), 254 (19), 185 (M⁺, 74), 154 (40), 127 (57), (due to loss of I₂ no satisfactory elemental analysis could be obtained), *3-phenylaminophenol* (**23**) in 51% yield, mp 79-82 °C; ¹H-NMR (CDCl₃): δ , 7.27 (t, J=7.0 Hz, 2H), 7.18-7.05 (m, 3H), 6.95 (t, J=6.7 Hz, 1H), 6.67-6.55 (m, 2H), 6.37 (d, J=7.9 Hz, 1H), 5.69 (brs, 1H), 4.72 (brs, 1H); ¹³C-NMR (CDCl₃): δ 156.6, 154.0, 142.6, 130.4, 129.4, 121.6, 118.8, 110.1, 107.7, 104.0; MS m/z: 185 (M⁺, 100), 156 (7), 77 (13), in all respects identical to a commercially available sample, and compound **4** [4] in 55% yield.

Reaction with urea (24)

<u>*Thermal reaction*</u>. From the reaction with urea N-[(1,3-dioxo-1,3-dihydro-2H-inden-2-ylidene)(hydroxy)-methyl]urea (**25**) was isolated in 80% yield, mp 214-217 °C; ¹H-NMR (CDCl₃/DMSO-d₆): δ 10.45 (s, 1H), 7.60-7.42 (m, 4H), 7.42-7.18 (br, 3H); ¹³C-NMR (CDCl₃/DMSO-d₆): δ 188.8, 163.1, 154.2, 137.1, 130.4, 118.5, 96.6; MS m/z 232 (M⁺, 12), 189 (100), 172 (84), 104 (88); Anal. Calcd for C₁₁H₈N₂O₄: C, 56.90; H, 3.47; N, 12.06. Found: C, 56.53; H, 3.61; N, 12.41.

Reaction with p-tolylhydrazine (26)

Free *p*-tolylhydrazine was isolated from its hydrochloric salt with aqueous NaOH treatment and extraction with CH₂Cl₂.

Thermal reaction. The reaction of **26** with ylide **1** in refluxing CH_2Cl_2 was completed in 5 minutes with vigorous gas evolution. The only isolable products were iodobenzene and lawsone (**27**) in varying high yields.

<u>Copper-catalyzed reaction</u>. The isolable products was 4-methyl-azobenzene (**28**) (in 7% yield), mp 70-71 °C, lit. [11] mp 72 °C; ¹H-NMR (CDCl₃): δ 7.90 (d, J=7.9 Hz, 2H), 7.81 (d, J=7.9 Hz, 2H), 7.54-7.43 (m, 3H), 7.31 (d, J=7.9 Hz, 2H), 2.43 (s, 3H); MS m/z 196, (M⁺, 88), 119 (100).

References

- 1. Thomson, R.H. *Naturally Occurring Quinones IV*; Blackie Academic & Professional: London, **1997**.
- 2. Spyroudis, S. Hydroxyquinones: Synthesis and Reactivity. *Molecules* 2000, *5*, 1291-1330.
- 3. a) Hatzigrigoriou, E.; Spyroudis, S.; Varvoglis, A. Derivatives of 1,4-Naphthoquinone via 3-(phenyliodonio)-1,2,4-trioxo-1,2,3,4-tetrahydronaphthalenide. Liebigs Ann. Chem. 1988, 167-170; b) Papoutsis, I.; Spyroudis, S.; Varvoglis, A. The Chemistry of 2-Oxido-3-phenyliodonio-1,4benzoquinones: Transformation to 2-Cyclopentene-1,4-diones and Cycloadditions. Tetrahedron Lett. 1994, 35, 8449-8452; c) Kobayashi, K.; Uneda, T.; Kawakita, M.; Morikawa, O.; Konishi, H. One-Pot Synthesis of Naphtho[2,3-b]furan-4,9-diones by Sequential Coupling/Ring Closure Reactions. Tetrahedron Lett. 1997, 38, 837-840; d) Stagliano, K.W.; Malinakova, H.C. Regiospecific Synthesis of Unsymmettrical 2,3-Diarylquinones via Stepwise Pd(0)-Catalyzed Couplings of Arylstananes to Doubly Activated Quinone Equivalents. Tetrahedron Lett. 1997, 35, 6617-6620; e) Stagliano, K.W.; Malinakova, H.C. Regiospesific Synthesis of 2,3-Bisnaphthopyranyl Quinones related to Conocurvone. Effect of Substituents on Palladium-Catalyzed Cross-Coupling of Organostannanes to Naphthopyranyl Hydroxyquinone Triflates. J. Org. Chem. 1999, 64, 8034-8040; f) Emadi, A.; Harwod, J.S.; Kohanim, S.; Stagliano, K.W. Regiocontroled Synthesis of the Trimeric Quinone Framework of Conocurvone. Org. Lett. 2002, 4, 521-524; g) Spyroudis, S.; Xanthopoulou, N. Triptycene Quinones in Synthesis: Preparation of Triptycene Cyclopentanedione and Its Reactivity as a Dienophile. J. Org. Chem. 2002, 67, 4612-4614; h) Spyroudis, S.; Xanthopoulou, N. Triptycene Quinones in Synthesis: Preparation of Triptycene Bis- cyclopentanedione. ARKIVOC. 2003, (vi), 95-105.
- 4. Malamidou-Xenikaki, E.; Spyroudis, S.; Tsanakopoulou, M. Studies on the Reactivity of 2-Hydroxy-1,4-naphthoquinone: Reaction with Amines. J. Org. Chem. 2003, 68, 5627-5631.
- Ma, D.; Zhang, Y.; Yao, J.; Wu, S.; Tao, F. Accelerating Effect Induced by the Structure of α-Amino Acid in the Copper-Catalyzed Coupling Reaction of Aryl Halides with α-Amino Acids. Synthesis of Benzolactam-V8. J. Am. Chem. Soc. 1998, 120, 12459-12467.
- 6. Andrews, L.J. Aromatic Molecular Complexes of the Electron Donor-Aceptor Type. *Chem. Rev.* **1954**, *54*, 713-776.
- a) Ley, S.V.; Thomas, A.W. Modern Synthetic Methods for Copper-Mediated C(aryl) -O,C(aryl)-N, and C(aryl)-S Bond Formation. *Angew. Chem.* 2003, *42*, 5400-5449; b) Job, G. E.; Buchwald, S.L. Copper-catalyzed Arylation of β-Amino Alcohols. *Org. Lett.* 2002, *4*, 3703-3707; c) Lam, P.Y.S.; Bone, D.; Vincent, G.; Clark, C.G.; Combs, A.P. *N*-Arylation of α- aminoesters with *p*-tolylboronic acid promoted by copper (II) acetate. *Tetrahedron Lett.* 2003, *44*, 1691-1694; d) Nandakumar, M.V. Copper catalyzed arylation of urea. *Tetrahedron Lett.* 2004, *45*, 1989-1990.
- 8. Craig, G. The Nitro and Amino Derivatives of t-Butylbenzene J. Am. Chem. Soc. 1935, 57, 195-198.
- 9. Tien, J.M.; Hunsberger, I.M. The Preparation of Substituted Hydrazines. III. A General Method for Preparing *N*-Substituted Glycines. *J. Am. Chem. Soc.* **1955**, 77, 6696-6998.
- Searles, S.; Gregory, V.P. The Reaction of Trimethyl Oxide with Amines. J. Am. Chem. Soc. 1954, 76, 2789-2890.
- 11. Burns, J.; McCombie, H.; Scarborough, H.B. Some Substitution Products of Azobenzene. J. Chem. Soc. 1928, 2929-2933.

Sample availability: Not available.

© 2005 by MDPI (http://www.mdpi.org). Reproduction is permitted for noncommercial purposes.