

ISSN 1420-3049 © 2008 by MDPI www.mdpi.org/molecules

Full Paper

# **Reaction of Nitrilimines with 2-Substituted Aza-heterocycles.** Synthesis of Pyrrolo[1,2-a]pyridine and Pyrimido[2,1-d]1,2,3,5-tetrazine

Adel M. Awadallah <sup>1,\*</sup> and Jalal A. Zahra <sup>2</sup>

- <sup>1</sup> Chemistry Department, Faculty of Science, Islamic University of Gaza, P. O. Box 108, Gaza, Palestine
- <sup>2</sup> Chemistry Department, Faculty of Science, University of Jordan, Amman, Jordan; E-mail: zahra@ju.edu.jo; Fax: +962-6 5348932; Tel.: +962-6 5355000 (ext. 22163)
- \* Author to whom correspondence should be addressed; E-mail: awada@iugaza.edu.ps; Tel. +970-8-2823311, Fax: +970-8-2823310

Received: 9 January 2008; in revised form: 22 January 2008 / Accepted: 22 January 2008 / Published: 28 January 2008

Abstract: The reaction of nitrilimine **6a** with ethyl pyridine-2-acetate (**7**) gave the corresponding pyrrolo[1,2-a]pyridine **8**, while the reaction of **6b** containing an ester moiety afforded the acyclic adduct **9**. The reaction of **6a** with 2-aminopyrimidine (**10**) gave the novel unexpected pyrimido[2,1-d]1,2,3,5-tetrazine **11**. Acyclic adducts **16** and **17** were obtained from the reaction of **6b** with 2-cyanomethylbenzimidazole (**14**) and 2-aminobenzimidazole (**15**), respectively.

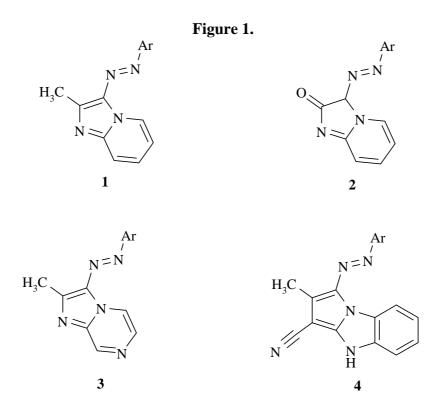
**Keywords**: Nitrilimines, ethyl pyridine-2-acetate, pyrrolo[1,2-*a*]pyridine, 2-amino-pyrimidine, pyrimido[2,1-*d*]1,2,3,5-tetrazine, 2-cyanomethylbenzimidazole, 2-amino-benzimidazole

# Introduction

Pyrrolo[1,2-a]pyridine (inolizine) derivatives possess a wide range of physiological activity, which depend on the nature of the substituents and their position on the molecule. They are used as 5-lipoxygenase pathway inhibitors [1]. Their uses for different purposes, including their interesting

biological activities, were summarized by Wang *et al.* [2]. Recently, Gundersen *et al.* reported the synthesis of indolizine derivatives with selective antibacterial activity against *Mycobacterium tuberculosis* [3]. Indolizine derivatives can be prepared by different routes, including the 1,3-dipolar cycloaddition reaction of pyridylnitrilimines with dimethyl acetylenedicarboxylate [4]. 1,3-Dipolar cycloadditions of pyridinium *N*-ylides to alkenes were also used for their preparation [2]. Propargyl-substituted pyridine [5] and propargyl amines or amides [6] were recently used for their synthesis.

The synthesis of different fused heterocyclic systems was recently reported using nitrilimines and 2-substituted aza-heterocycles. These include imidazo[1,2-a]pyridines **1** [7] and their 2-one derivatives **2** [8], imidazo[1,2-a]pyrazines **3** [9] and pyrrolo[1,2-a]benzimidazole **4** [10] (Figure 1). The present work describes the synthesis of new indolizine derivatives in good yields *via* a one-pot reaction which utilizes simple conditions and inexpensive reagents.



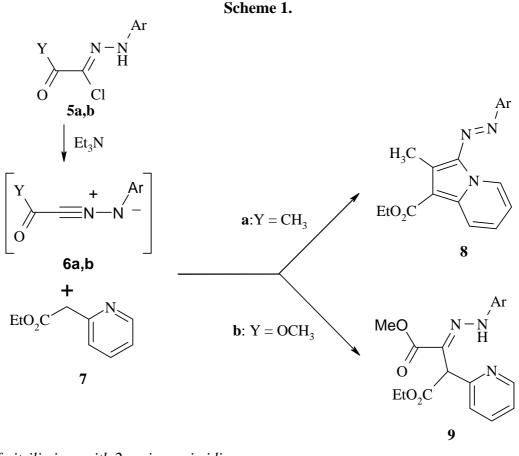
The above reactions are examples of a type of reaction in which a dinucleophic heterocyclic molecule reacts at the two electrophilic centers of nitrilimines, namely, the terminal carbon of the dipole, and the carbonyl carbon of the acetyl or ester moiety attached to that carbon. This work will investigate the reaction of nitrilimines with different similar dinucleophilic heterocycles (ethyl pyridine-2-acetate, 2-aminopyrimidine, 2-cyanomethylbenzimidazole and 2-aminobenzimidazole).

#### **Results and Discussion**

## Reaction of nitrilimines with ethyl pyridine-2-acetate.

The reaction was carried out by mixing a slight excess of ethyl pyridine-2-acetate (7) with hydrazonoyl halides 5 in tetrahydrofuran in the presence of triethylamine (Scheme 1). The reaction

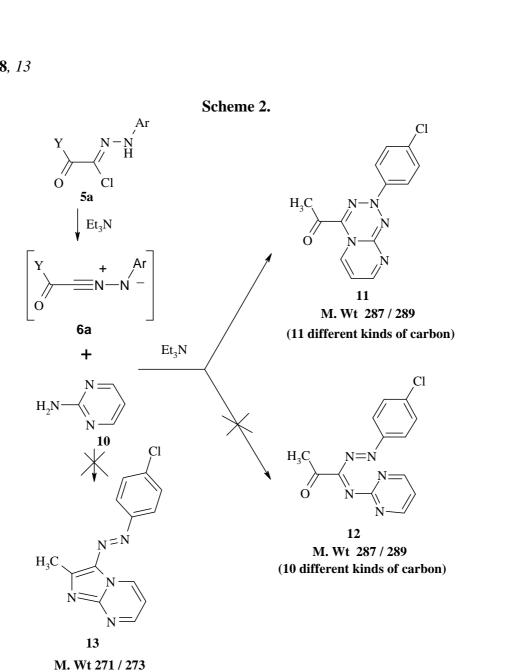
mixture was stirred for 48 hours at room temperature. The products were then separated and identified by their spectral data. Different reaction modes were observed depending on the Y residue of the hydrazonoyl halides. Pyrrolo[1,2-a]pyridine 8 was obtained when Y is  $CH_3$ , while the acyclic addition product 9 was obtained when Y is  $OCH_3$ . Structure elucidation of both products was based mainly on their NMR spectral data, presented in the Experimental.



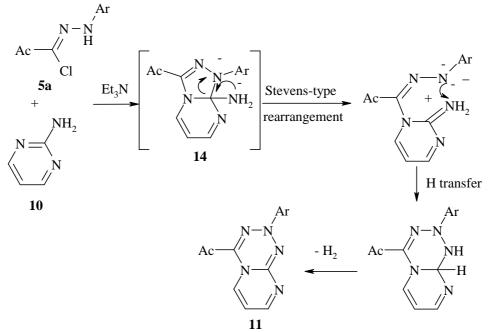
Reaction of nitrilimines with 2-aminopyrimidine

In this case the product was characterized to be the pyrimido[2,1-d]1,2,3,5-tetrazine **11**, rather than the expected products **12** or **13** (Scheme 2). The structure elucidation was based mainly on MS and NMR spectral data of the product. The molecular weight of the product and the presence of a C=O signal in the <sup>13</sup>C-NMR excludes structure **13**. Eleven signals in the <sup>13</sup>C-NMR spectrum are in accordance with structure **11** rather than the acyclic structure **12**.

A plausible reaction mechanism for the formation of **11** is depicted in Scheme 3. It is suggested that the reaction stars with the 1,3-dipolar cycloaddition of the nitrilimine with aminopyrimidine producing the intermediate cycloaddition product **14**. The later then recyclizes to **11** in a Stevens-type rearrangement followed by oxidation.



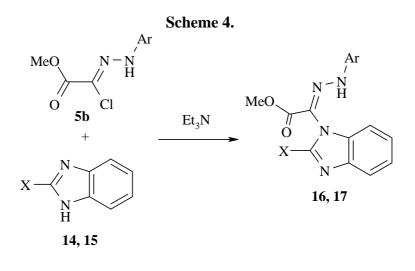




Pyrimido[2,1-d]1,2,3,5-tetrazines have not been reported in the literature according to our knowledge. Different pyrimido[1,2-b]1,2,4,5-tetrazines were prepared by reaction of 3-aminopyrimidine with hydrazonoyl halides [11]. The synthesis and biological activity of pyrimido[1,2-b]1,2,4,5-tetrazin-6-one against HCMV protease was described by Grandi *et al.* [12].

#### Reaction of nitrilimines with 2-cyanomethylbenzimidazole and 2-aminobenzimidazole

This reaction gave nucleophilic addition products **16** and **17**, respectively (Scheme 4). The spectral data are in accordance with the suggested structures.



**14/16** : X = CH<sub>2</sub>CN, **15/17** : X = NH<sub>2</sub>

## **Experimental**

#### General

Melting points were determined on an Electrothermal Mel. Temp. apparatus and are uncorrected. <sup>1</sup>H- and <sup>13</sup>C NMR spectra were recorded on a Bruker 300 MHz instrument for solutions in CDCl<sub>3</sub> or DMSO-d<sub>6</sub> at 21 °C, using TMS as an internal reference. Chemical shifts are expressed in  $\delta$  (ppm) downfield from TMS. EI-MS spectra were obtained using a Finnigan MAT TSQ-70 spectrometer at 70 eV. The hydrazonoyl chlorides **5a**,**b** were prepared as previously described [13].

### Reaction of nitrilimines 5 with 2-substituted heterocycles 7, 10, 14 and 15

Triethylamine (0.01 mol, 1.4 mL) was added dropwise at room temperature to a mixture of a hydrazonoyl halide **5a,b** (0.01 mol) and the appropriate heterocycle (0.01 mol) in tetrahydrofuran (50 mL). The reaction mixture was stirred for two days. The precipitated salt was filtered off and the solvent was then evaporated. The residual solid was washed twice with water and then triturated with

ethanol. The solid was collected using suction filtration and recrystallized from a suitable solvent. The purity of the compounds was checked using TLC.

The following compounds were prepared applying this procedure:

8-*Ethoxycarbonyl*-7-*methyl*-6-(4-*chlorophenylazo*)*pyrrolo*[1,2-*a*]*pyridine* (**8**). Yield: 70%, orange solid, m.p. = 128 °C; <sup>1</sup>H-NMR (DMSO-d<sub>6</sub>) δ: 1.34 (t, *J*=7.0 Hz, 3H, CH<sub>3</sub>), 2.74 (s, 3H, CH<sub>3</sub>), 4.3 (q, *J*=7.0 2H, OCH<sub>2</sub>), 9.9-7.21 (m, 8H, ArC-H); <sup>13</sup>C-NMR (DMSO-d<sub>6</sub>) δ: 12.28 (CH<sub>3</sub>), 14.84 (CH<sub>3</sub>), 60.11 (OCH<sub>2</sub>), 116.73, 116.90, 119.09, 123.25, 129.59, 129.72 (6ArCH), 106.47, 128.42, 129.64, 133.48, 137.87, 152.58 (6ArC), 164.29 (C=O).

*Methyl* 2-(4-chlorophenylhydrazono)-3-(pyridine-2-yl)-3-ethoxycarbonylpropanoate (**9**). Yield: 63%, yellow solid, m.p. = 138-139 °C; <sup>1</sup>H-NMR (DMSO-d<sub>6</sub>)  $\delta$  1.04 (t, *J*=7.0 Hz, 3H, CH<sub>3</sub>), 3.76 (s, 3H, OCH<sub>3</sub>), 3.86 (q, *J*=7.0 Hz, 2H, OCH<sub>2</sub>), 8.16-6.11 (m, 8H, ArC-H), 10.8 (s, 1H, NH); <sup>13</sup>C-NMR (DMSO-d<sub>6</sub>)  $\delta$  15.05 (CH<sub>3</sub>), 53.22 (OCH<sub>3</sub>), 57.93 (OCH<sub>2</sub>), 76.64 (CH), 107.88, 116.78, 120.73, 129.64, 134.55, 136.99 (6ArCH), 123.53, 127.00, 142.40, 151.53, (C=N, 3ArC), 161.45 (C=O), 167.52(C=O).

4-Acetyl-2-(4-chlorophenyl)pyrimido[2,1-d]1,2,3,5-tetrazine (**11**). Yield: 63%, brown solid, m.p. = 191 °C; <sup>1</sup>H-NMR (DMSO-d<sub>6</sub>)  $\delta$  2.51 (s, 3H, CH<sub>3</sub>), 5.51(t, *J*=11.0 Hz, 1H, ArCH), 7.55 (d, *J*=9.0 Hz, 2H, ArCH), 7.93 (d, *J*=9.0 Hz, 2H, ArCH), 7.61 (d, *J*=11.0 Hz, 1H, ArCH), 8.67 (d, *J*=11.0 Hz, 1H, ArCH); <sup>13</sup>C-NMR (DMSO-d<sub>6</sub>)  $\delta$  27.29 (CH<sub>3</sub>), 132.00, 136.82, 157.62, 161.44, (4ArC), 101.50, 124.95, 129.38, 160.91, 169.39 (5ArCH), 191.66 (C=O); MS: *m/z*: 287/289 (35, M<sup>+</sup>), 271/273 (100), 151/153 (37), 94 (72).

*Methyl* 2-(4-chlorophenyl)-2-(2-aminobenzimidazol-1-yl)ethanoate (**16**). Yield: 81%, white solid, m.p. = 198 °C; <sup>1</sup>H-NMR (DMSO-d<sub>6</sub>)  $\delta$  3.70 (s, 3H, OCH<sub>3</sub>), 6.52 (s, 2H, NH<sub>2</sub>), 6.65 (d, *J*=7.0 Hz ,1H, ArCH), 6.79 (t, *J*=8.0 Hz, 1H, ArCH), 6.97 (t, *J*=8.0 Hz, 1H, ArCH), 7.16 (d, *J*=7.0 Hz, 1H, ArCH), 7.33 (s, 4H, 4-ClC<sub>6</sub>H<sub>4</sub>); <sup>13</sup>C-NMR (DMSO-d<sub>6</sub>)  $\delta$  52.80 (OCH<sub>3</sub>), 108.08, 115.52, 116.72, 119.13, 121.96, 129.47 (6ArCH), 119.85, 126.51, 133.89, 142.60, 144.55, 155.00 (C=N + 5ArC), 161.75 (C=O).

*Methyl* 2-(4-chlorophenyl)-2-(2-cyanomethylbenzimidazol-1-yl)ethanoate (**17**). Yield: 77%, pale yellow solid, m.p. = 206 °C; <sup>1</sup>H-NMR (DMSO-d<sub>6</sub>)  $\delta$  3.74 (s, 3H, OCH<sub>3</sub>), 4.25 (2d(AB system), 2H, CH<sub>2</sub>), 7.12 (d, *J*=7.0 Hz, 1H, ArCH), 7.37-7.23 (m, 6H, ArCH), 7.74 (d, *J*=7.0 Hz, 1H, ArCH), 10.97 (s, 1H, NH), <sup>13</sup>C-NMR (DMSO-d<sub>6</sub>)  $\delta$  18.27 (CH<sub>2</sub>), 53.20 (OCH<sub>3</sub>), 110.74, 117.05, 119.97, 123.45, 124.30, 29.55 (6ArCH), 115.99, 118.21, 127.22, 135.03, 142.23, 142.96, 146.18 (C=N, C=N, SArC), 161.64 (C=O).

# Acknowledgements

One of the authors, Prof, Adel Awadallah, is thankful to the Ministry of Education and Higher Education of Palestine for financial support, and to Dina El-Ashi and Mona El-Assar for their experimental work.

# References

- 1. Bender, P.; Hanna, N. Pyrrolo[1,2-a]imidazole and pyrrolo[1,2-a]pyridine derivatives and their use as 5-lipoxygenase pathway inhibitor. *US Pat.* 4719218, **1988**.
- Wang, B.; Zhang, X.; Li, J.; Hu, Y.; Hu, H. Preparation of indolizine-3-carboxamides and indolizine-3-carbonitriles by 1,3-dipolar cycloaddition of *N*-(cyanomethyl)pyridinium ylides to alkenes in the presence of tetrakispyridinecobalt(II) dichromate or manganese(IV) oxide. *J. Chem. Soc., Perkin Trans. 1* 1999, 1571-1576.
- 3. Gundersen, L.-L; Charnock, C.; Negussie, A. H.; Rise, F.; Teklu, S. Synthesis of indolizine derivatives with selective antibacterial activity against Mycobacterium tuberculosis. *Eur. J. Pharm. Sci.* **2007**, *30*, 26-35.
- 4. Tanaka, S.; Terada, A. Reactions of Pyridylnitrilimines with Dimethyl Acetylene Dicarboxylate. *Heterocycles* **1981**, *16*, 717-720.
- 5. Seregin, I.; Gevorgyan, V. Gold-Catalyzed 1,2-Migration of Silicon, Tin, and Germanium en Route to C-2 Substituted Fused Pyrrole-Containing Heterocycles. J. Am. Chem. Soc. 2006, 128, 12050-12051.
- Liu, Y.; Song, Z.; Yan, B. General and Direct Synthesis of 3-Aminoindolizines and Their Analogues via Pd/Cu-Catalyzed Sequential Cross-Coupling/Cycloisomerization Reactions. *Org. Lett.* 2007, 9, 409-412.
- 7. Thaher, B. Synthesis and characterization of some new substituted imidazo[1,2-a]pyridines. *Abhath Al-Yarmouk J. (Ser. Nat. Stud.)* **2003**, *12*, 555-561.
- 8. Thaher, B. Synthesis of some new substituted imidazo[1,2-a]pyrazines. J. Islamic Univ. Gaza (Ser. Nat. Stud. Eng.) 2005, 13, 109-115.
- 9. Thaher, B. Synthesis of some new substituted imidazo[1,2-a]pyridine and their 2-one derivatives. *J. Islamic Univ. Gaza (Ser. Nat. Stud. Eng.)* **2006**, *14*, 31-38.
- 10. Awadallah, A. M.; Seppelt, K.; Shorafa, H. Synthesis and X-ray crystal structure of pyrrolo[1,2-a]benzimidazoles. *Tetrahedron* **2006**, *62*, 7744-7746.
- (a) Shawali, A. S.; Elghandour, A.; El-Sheikh, S. A new one-step synthesis of pyrimido-[1,2-b][1,2,4,5]tetrazines. *Heteroatom Chem.* 2000, *11*, 87-90; (b) Hassan, N. Two-component, one-pot synthesis of pyrimido[1,2-b] [1,2,4,5]tetrazines. *J. Sulfur Chem.* 2006, *27*, 605-615; Mosselhi, M.; Hussein, A.; Shawali, A. S. New Triheterocyclic Ring System. Synthesis of Functionalized Pyrazolo[3,4-d]pyrimido[1,2-b][1,2,4,5]-tetrazine Derivatives. *J. Chin. Chem. Soc (Taipei)* 2006, *53*, 923-930.
- Di Grandi, M. J.; Curran, K. J.; Baum, E. Z.; Bebernitz, G.; Ellestad, G. A.; Ding, W.- D.; Lang, S. A.; Rossi, M.; Bloom, J. D. Pyrimido[1,2-b]-1,2,4,5-tetrazin-6-ones as HCMV protease inhibitors: a new class of heterocycles with flavin-like redox properties. *Bioorg. Med. Chem. Lett.* 2003, *13*, 3483-3486.
- 13. El-Abadelah, M. M.; Hussein, A. Q.; Thaher B. A. Heterocycles from Nitrile Imines. Part IV. Chiral 4,5-Dihydro-1,2,4-triazin-6-ones. *Heterocycles* **1991**, *32*, 1879-1895.

# Sample Availability: Contact the authors.

© 2008 by MDPI (http://www.mdpi.org). Reproduction is permitted for noncommercial purposes.