ISSN 1420-3049

molecules

An Improved Synthesis of Homocitrate

Zeng-Chun Li*a and Ji-Qing Xub

^a Department of Chemistry, Inner Mongolia National Teachers College, Tongliao, 028043, Neimenggu, China Tel. 0086 475 8282596, Fax 0086 475 8233207

^b Department of Chemistry, Jilin University, Changchun, 130023, Jilin, China

Received: 10 April, 1997 / Accepted: 16 January 1998 / Published: 13 February 1998

Abstract: Monoethyl malonate (1) and tert-butyl alcohol are esterified by catalysis with dicyclohexylcarbodiimide and 4-dimethylaminopyridine to yield ethyl t-butyl malonate (2). The ethoxymagnesio derivative (3) of the ester is condensed with -carbomethoxypropionyl chloride to give the triester (4), which is decomposed by heating under vacuum in the presence of -naphthalensulfonic acid to give ethyl methyl -ketoadipate (5). Compound 5 is reacted with hydrogen cyanide,followed by hydrolysis of the cyanohydrin to give the free acid (6). Compound 6 is converted to homocitrate (7) by the use of an improved procedure.

Keywords: Homocitrate, synthesis.

Introduction

According to the reports of *D. C. Rees*, homocitrate (IUPAC Name: 4-carboxy-4-carboxymethylene-4-butanolide) is thought to exist in the form of a ligand with a Mo atom at the active center of nitrogenase in nitrogen-fixing bacteria [1]. Furthermore, *Rees* pointed out that homeocitrate is an essential component of Fe Mo-cofactor to their nitrogen fixation. Without the ligand of homocitrate the cofactor could not fix nitrogen [2].

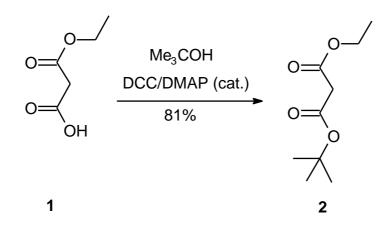
Our present work was initiated firstly by our aim to synthesize Mo-S complexes and Mo-Fe-S clusters, in which a Mo atom is coordinated by a homocitrate ligand, and to secondly test their nitrogen fixation. Obviously such syntheses are significant in simulating studies of the structure of the active center of nitrogenase. For these syntheses pure homocitrate is necessary. However, homocitrate is very expensive and not commercially readily available. The purity of commercial homocitrate is only 95%. Attempted repetition of the best of the literature procedures has led, in our hands, to disappointing results, and for this reason we must modify the literature procedures to synthesize and to isolate this product chemically. We now wish to report the preparation of homocitrate by our modified method as well as the results on the structural characterisation of the products. Our modified method (see reaction schemes 1-3) is based on the preparation of homocitrate introduced by *Tucci et al.* [3].

^{*} To whom correspondence should be addressed.

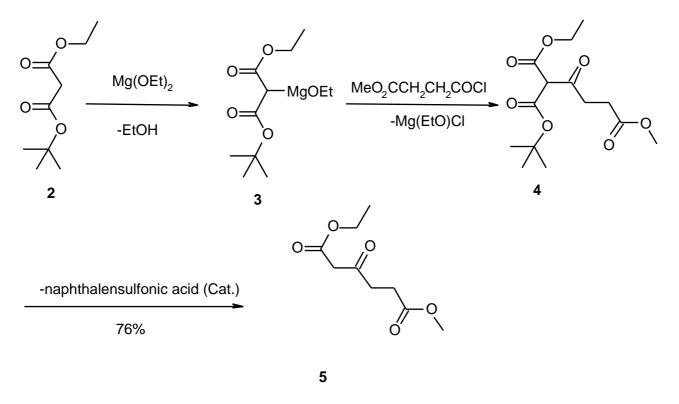
^{© 1998} MDPI. All rights reserved. Molecules http://www.mdpi.org/molecules/

Results and Discussions

Our modified method has provided three improvements in obtaining this compound compared with the previously described methods. Firstly, in preparation of ethyl methyl -ketoadipate (5) we used ethyl t-butyl malonate instead of diethyl malonate to obtain the pure intermediate **5** so as to purify the end product easily (Schemes 1 and 2) [4]. Previously described procedures for the preparation of this intermediate give such an impure product that the purification of homocitrate became one much more difficult.



Scheme 1.





Secondly, in our method monoethyl malonate and tbutyl alcohol are esterified at room temperature by the action of dicyclohexylcarbodiimide (DCC) in the presence of 4-dimethylaminopyridine (DMAP), which has been widely used as an efficient acylating catalyst in recent

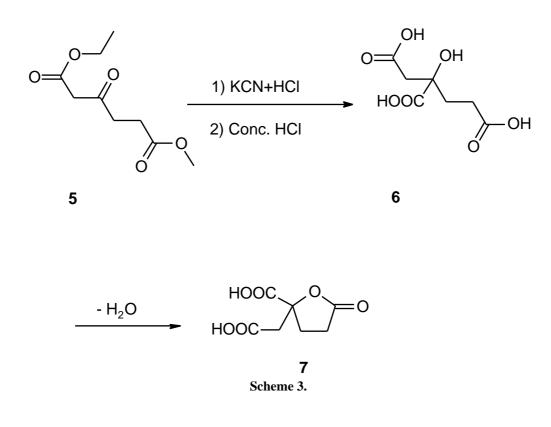
years, to yield ethyl t-butyl malonate [5]. This is a new synthetic method of ethyl t-butyl malonate [6].

Thirdly, the crude homocitric acid obtained is a pale yellow concentrated solution, and hardly able to be purified. In order to prepare available pure compound, we converted the crude **6** into homocitrate **7**, which is a crystal lactone and can be easily isolated and purified. After **6** was treated with concentrated sulfuric acid, the residue from the ether extract was treated with ethyl acetate and benzene by codistillation, then, it was recrystallized (Scheme 3). This method is more efficient than that of *Taccis* [2].

There are singlets at 3.11 ppm and at 3.03 ppm in the ¹H-NMR spectra of **7**, respectively, J=16.4 Hz, which is assigned to the geminal coupling of the methylene that is

not part of the ring of 7. Thus, it shows the presence of a five-membered ring as the lactone 7. A strong and sharp characteristic absorption peak arising from the five-membered lactone falls in the region 1770 cm^{-1} in the IR spectra of 7. Other data showed that the structure of 7 is the five-membered lactone, also.

Homocitrate was also prepared enzymatically as described by *Schmidt et al.* [7,8], however, this kind of method is not convenient for most chemical laboratories. Last but not least, we have provided the complete data determined with ¹H-NMR, IR and MS of homocitrate, and these have never been seen in the previous related literature.



Conclusion

Monoethyl malonate (1) and tert-butyl alcohol are esterified by catalysis with dicyclohexylcarbodiimide (DCC) and 4-dimethylaminopyridine (DMAP) to yield ethyl t-butyl malonate (2). The ethoxymagnesio derivative (3)of the ester is condensed with carbomethoxypropionyl chloride to give the triester (4), which is decomposed by heating under vacuum in the presence of naphthalensulfonic acid to give ethyl methyl ketoadipate (5). This compound (5) is reacted with hydrogen cyanide, followed by hydrolysis of the

cyanohydrin to give the free acid (6). Compound 6 is converted to homocitrate (7) by the use of an improved procedure.

Experimental Section

General

M.p. was uncorrected. IR spectra were recorded on a Nicolet 5DXFT IR spectrometer with KBr discs. ¹H-NMR spectra were determined with a FT80A spectrometer in $CDCl_3$ or CD_3COCD_3 with TMS as the internal standard

for ¹H-NMR. J values were given in Hz. Mass spectra were run on a HP5989A spectrometer. Elemental analysis were carried out with a PE-2740 elemental automatic analyzer. Monoethyl malonate, -carbomethoxypropionyl chloride and 4-dimethylaminopyridine were prepared according to the literature [6,9,10] respectively.

Ethyl t-butyl malonate (2)

To 13.2 g (0.10 mol) monoethyl malonate in 100 ml dried dichloromethane 0.6g DMAP (4dimethylaminopyridine) and 14.9g (0.20 mol) t-butyl alcohol were added with stirring. After the mixture had heen cooled to 0°C with an ice bath, 22.7 g (0.11 mol) of DCC (dicyclohexylcarbodiimide) was added. Stirring was continued at 0°C for 0.5 h, then at room temperature for 6 h. The mixture was filtered to remove the resultant solid. The filtrate was washed with 0.5 mol/L HCI and saturated NaHCO3 solution, dried over anhydrous magnesium sulfate. Most of the solvent was then removed by distillation at atmospheric pressure and the liquid residue was distilled at reduced pressure through a 15 cm Vigreux column. The fraction at 75-77°C/93 Pa was collected yielding a colorless liquid, 15.3 g (81%). Analysis Found (%): C, 57.26; H, 8.61, C₉H₁₄O₄ requires C, 57.43; H,8.57. ¹H-NMR (CDCl₃) 1.23 (3H, t, J=7, CH₂CH₃), 1.33 (9H, s, C (CH₃)₃), 3.48 (2H, s, CH₂), 4.08 (2H, q, J=7, CH₂CH₃).

Ethyl methyl β -ketoadipate (5)

To 14.0 g (0.12 mol) freshly prepared magnesium ethoxide was added 80ml ether dried with Na. While excluding moisture and stirring, 18.8 g (0.10 mol) ethyl tbutyl malonate was added all at once, and the resulting mixture was stirred under reflux for 0.5 h. To the cooled solution was then added as rapidly as possible 18.6 g (0.12 -carbomethoxypropionyl chloride in anhydrous mol) ether. After the vigorous exothermic reaction had subsided, the solution was stirred and refluxed for a further 3 h. The cooled solution was then acidified with 2 mol/L H₂SO₄ to pH=4, the ether layer was separated, the aqueous layer was extracted with ether (3×20 ml), and the combined extracts were dried over MgSO₄. After removal of the solvent, the residue was heated under vacuum, whereupon 8 ml liquid was distilled out at 34-58°C/400 Pa. The residue was slightly cooled and about 0.3 g -naphthalenesulfonic acid was added. The oil was then refluxed under 133 Pa for 4-6 h until the vigorous evolution of gas had subsided. Distillation of the residue then gave 15.4 g colourless liquid b.p.118-120°C / 133 Pa (76%). Analysis Found (%): C, 52.94; H, 7.25. C₉H₁₄O₅ requires C, 53.48; H,6.93. ¹H-NMR (CD₃COCD₃): 1.27 (3H, t, CH₃), 2.66 (2H, m, CH₂CH₂), 2.88 (2H, m, CH₂CH₂), 3.48 (2H, s, CH₂), 3.67 (3H, s, CH₃O), 4.15 (2H, q, CH₂CH₃).

Homocitric acid (6)

We used ethyl methyl –ketoadipate obtained above to replace diethyl -ketoadipate, the other procedures were the same as that described by *Tuccis* [3].

Isolation of homocitrate (7)

The homocitric acid (5.8 g) obtained above was dissolved in 2 ml of water, the pH was adjusted to 1 with concentrated sulfuric acid and then the solution was continuously extracted with ether for 3 days. The ether extract was evaporated to dryness and the residue was dissolved in a solution containing 50 ml of ethyl acetate and 150 ml of benzene, and was evaporated. The product was recrystallized twice from hot ethyl acetate and a yield of 5.2 g of white crystals was obtained (89%). M.p.158-160°C. Analysis Found (%): C, 44.22; H, 4.32, C₇H₈O₆ requires C, 44.67; H,4.29. IR max/cm 2920, 1770, 1730, 1710, 1690, 1420, 1380, 1250, 1210, 1190, 1160, 1050 and 920. ¹H-NMR(CD₃COCD₃): 2.49-2.63 (4H, m, CH₂CH₂), 3.30 (1H, s, J_{AB}=16.4, CH₂), 3.11 (1H, s, J_{AB}= 16.4, CH₂). MS (m/z) 189 (4.8%), 171 (6), 152 (21), 143 (85), 126 (23), 115 (100) and 98 (82).

Acknowledgement: This research was supported by a grant from the National Science Foundation of China, the Labour and Personnel Department of the Inner Mongolia Autonomous Region and the State Key Laboratory of Structure Chemistry, Chinese Academy of Sciences.

References

- 1. Kim, J.; Rees, D. C. Science 1992, 257, 1677.
- 2. Kim, J.; Wood, D.; Rees, D. C. *Biochemistry* **1993**, *32*, 7104.
- Tucci, A. F.; Ceci, L. N.; Bhattacharjee, J. K. Methods in Enzymology 1969, 13, 619.
- 4. Taylor, E.C.; Mckilop, A. *Tetrahedron* **1967**, *23*, 897.
- 5. Li, Z.; Zhang, C.; Li, B.; Guo, S.; Xu, J. Acta Scientriarum Naturalium Universitatis Jilinensis 1995, 113, 77.
- 6. Strube, R. E. Org. Syntheses Coll. 1963, 4, 417.
- 7. Schmiet, H.; Bode, R.; Birnbaum, D. Acta *Biotechnol.* **1991**, *11*, 169.
- 8. Schmidt, H.; Bode, R.; Birnbaum, D. Antonie van leeuwenhoek **1989**, *56*, 337.
- 9. Cason, J. Org Syntheses Coll. 1955, 3, 169.
- 10. Li, B. Huaxue Shijie 1992, 33, 344.
- *Sample Availability:* Homocitrate (7) is available from the authors and MDPI.