Molecules 2003, 8, 263-268



ISSN 1420-3049 http://www.mdpi.org

# Synthesis of 2-(2-R<sup>1</sup>-Hydrazino)-5-(R<sup>2</sup>-benzyl)-2-thiazolines on the Basis of Meerweins Arylation Products of Allyl Isothiocyanate

Volodymyr V. Karpyak, Mykola D. Obushak\* and Mykola I. Ganushchak

Department of Organic Chemistry, Ivan Franko Lviv National University, Kyryla & Mefodiya St. 6, Lviv 79005, Ukraine.

\* Author to whom correspondence should be addressed. Tel.: +38 (0322) 728062, e-mail: <u>obushak@in.lviv.ua</u>

Received: 12 July 2002; in revised form: 20 February 2003 / Accepted: 21 February 2003 / Published: 28 February 2003

Abstract: 3-Aryl-2-chloropropylisothiocyanates (1) are formed by interaction of arenediazonium chlorides with allyl isothiocyanate. Adducts 1 react with monoacylhydrazines to form 1-acyl-4-(3-aryl-2-chloropropyl)thiosemicarbazides (2a–d). Thiosemicarbazides 2a–d in the presence of bases selectively transform into 2-(2-R<sup>1</sup>-hydrazino)-5-(R<sup>2</sup>-benzyl)-2-thiazolines (3a–d).

Keywords: Arylation, allyl isothiocyanate, thiosemicarbazides, 2-thiazolines, cyclizations.

# Introduction

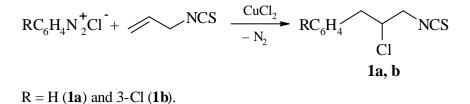
There are different approaches to the synthesis of 2-thiazoline derivatives [1, 2]. One of the most convenient methods is cyclization of compounds containing the CH(X)CH<sub>2</sub>NHC(S) fragment that take place when they are heated or when they are subjected to base-catalysis. Another well-known method involves an addition of an electrophilic reagent to the double bond of the allylic fragment of the thiourea or a related compound.

To obtain five- or six-membered heterocycles, allyl isothiocyanate or its dibromo-derivative [3] were used as starting materials. We now offer a new approach to the synthesis of such compounds by the use of chloroor bromoarylation products of allyl isothiocyanate in reaction with arenediazonium halides. Taking into account that Ar and Hal add to the double bond as the result of catalytic dediazoniation of arenediazonium halides in the presence of unsaturated compounds [4], we used this approach with allyl isothiocyanate to obtain suitable reagents for the synthesis of 2-thiazolines [5, 6].

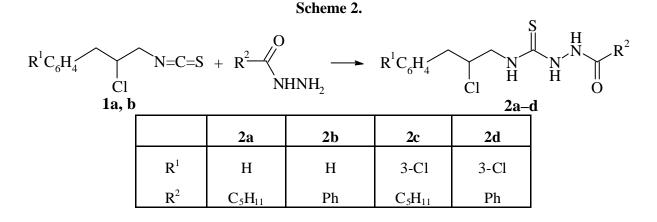
#### **Results and Discussion**

It had been shown before that allyl isothiocyanate takes part in a catalytic reaction with arenediazonium chlorides [4, 5]. The result is formation of the addition products of an aryl group and a chlorine atom to the C=C double bond (Meerwein reaction).

#### Scheme 1.

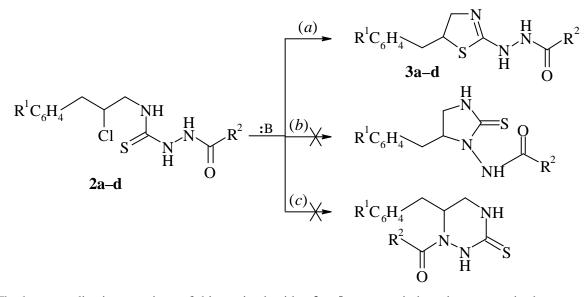


Compounds **1a,b** are suitable reagents for obtaining five-membered heterocycles. Specifically, these compounds react with primary and secondary amines to form 1,3-disubstituted thioureas, which were converted to 2-thiazoline-derivatives in the presence of bases [5, 6]. In this work the interaction of chloroarylation products of allyl isothiocyanate **1a,b** with some monoacylhydrazines was investigated. It was shown that the result of this reaction was formation of 1,4-disubstituted thiosemicarbazides **2a–d**.



Thiosemicarbazides 2a-d contain in the side chain the chlorine atom and several other nucleophilic centers. For this reason the can be used for intramolecular cyclisations with subsequent formation of heterocycles. Actually, compounds 2a-d cyclize in the presence of bases to form 2-thiazoline derivatives 3a-d, which contain hydrazino groups in the 2 position of the ring (pathway *a*). It has been noted that other variants of this cyclization – formation of imidazolidine-2-thione derivatives (pathway *b*), or hexahydro-1,2,4-thiazine-3-thione derivatives (pathway *c*) do not take place. This may be caused by the high nucleophility of the sulfur atom relative to the nitrogen atoms:

# Scheme 3.



The heterocyclization reactions of thiosemicarbazides  $2\mathbf{a}-\mathbf{d}$  were carried out in acetone, in the presence of organic bases (triethylamine or N-methylmorpholine). It is important to note that 2-thiazoline derivatives  $3\mathbf{a}-\mathbf{d}$ , which contain the hydrazino group in the 2 position of the ring, are difficult to obtain by other methods. The structure of the synthesized compounds has been confirmed by <sup>1</sup>H-NMR-spectroscopy. The spectra of the compounds  $2\mathbf{a}-\mathbf{d}$  and  $3\mathbf{a}-\mathbf{d}$  (see Experimental) contain two ABX spin systems (CH<sub>2</sub>CHXCH<sub>2</sub>). It is significant that the chemical shifts of the proton in the CHCl group (thiosemicarbazides  $2\mathbf{a}-\mathbf{d}$ ) and those of the protons in the CHS group (thiazolines  $3\mathbf{a}-\mathbf{d}$ ) differ by ~ 0.5 ppm. The protons of the NHC(S)NH fragments in compounds  $2\mathbf{a}-\mathbf{d}$  and the NHNH in thiazolines  $3\mathbf{a}-\mathbf{d}$  do not give sharp signals in the <sup>1</sup>H-NMR spectra.

#### Conclusions

We have presented a facile route for the formation of 1-acyl-4-(3-aryl-2-chloropropyl)-thiosemicarbazides and  $2-(2-R^1-hydrazino)-5-(R^2-benzyl)-2$ -thiazolines.

# Experimental

## General

All melting points are uncorrected. <sup>1</sup>H-NMR spectra were obtained using a Bruker AC-200 spectrometer and were recorded at 200 MHz in DMSO-d<sub>6</sub>. Chemical shifts are reported in ppm relative to the residual signal of the solvent. When the signals of the CH<sub>2</sub>N or CH<sub>2</sub>Ar groups in compounds **2a–d** and **3a–d** were not sharp, coupling constants were not determined. For narrow multiplets the centres of the signals is indicated. The chloroarylation of allyl isothiocyanate was carried by the method described in [4]. The data of 3-phenyl-2-chloropropylisothiocyanate (**1a**) are presented there.

*3-(3-Chlorophenyl)-2-chloropropylisothiocyanate* (**1b**); yield 27%, b.p. 108–110°C (0.5 mm),  $n^{20}_{D}$  1.6066; Found: C, 48.58; H, 3.77; S, 13.25. G<sub>0</sub>H<sub>9</sub>Cl<sub>2</sub>NS requires C, 48.79; H, 3.69; S, 13.03%; <sup>1</sup>H-NMR: δ 2.98 (dd, 1H, CH<sub>2</sub>Ar, J<sub>13</sub> 8.0 Hz, J<sub>12</sub> 14.2 Hz), 3.19 (dd, 1H, CH<sub>2</sub>Ar, J<sub>13</sub> 5.0 Hz), 3.89 (dd, 1H, CH<sub>2</sub>N, J<sub>13</sub> 5.8 Hz, J<sub>12</sub> 15.2 Hz), 4.04 (dd, 2H, CH<sub>2</sub>N, J<sub>13</sub> 4.0 Hz), 4.53 (m, 1H, CH), 7.20–7.60 (m, 4H, C<sub>6</sub>H<sub>4</sub>).

*1-Acyl-4-(3-aryl-2-chloropropyl)thiosemicarbazides* (**2a-d**). A mixture of 3-aryl-2-chloropropylisothiocyanate (**1**, 5 mmole) and the corresponding monoacylhydrazine (5 mmole) was boiled in benzene (5 mL) for 1 hour. The precipitates obtained were filtered and recrystallized from the solvent indicated.

*1-Caproyl-4-(3-phenyl-2-chloropropyl)thiosemicarbazide* (**2a**); yield 61%, m.p. 170–171°C (from dioxane); Found: C, 56.14; H, 7.22; S, 9.21;  $G_{6}H_{24}CIN_{3}OS$  requires C, 56.21; H, 7.08; S, 9.38%; <sup>1</sup>H-NMR: δ 0.90 (t, 3H, CH<sub>3</sub>), 1.24–1.36 (m, 4H, <u>CH<sub>2</sub>CH<sub>2</sub>CH<sub>3</sub>)</u>, 1.50–1.64 (m, 2H, <u>CH<sub>2</sub>CH<sub>2</sub>CH<sub>2</sub>C=O)</u>, 2.22 (t, 2H, CH<sub>2</sub>C=O), 3.01(dd, 1H, CH<sub>2</sub>Ar), 3.17 (dd, 1H, CH<sub>2</sub>Ar), 3.78 (dd, 1H, CH<sub>2</sub>N), 4.03 (dd, 1H, CH<sub>2</sub>N), 4.49 (m, 1H, CH), 7.26 (m, 5H, C<sub>6</sub>H<sub>5</sub>), 10.98 (s, 1H, NHC=O).

*1-Benzoyl-4-(3-phenyl-2-chloropropyl)thiosemicarbazide* (**2b**); yield 72%, m.p. 172–173°C (from toluene); Found: C, 58.81; H, 5.32; S, 9.43;  $C_{17}H_{18}CIN_3OS$  requires C, 58.69; H, 5.21; S, 9.22%; <sup>1</sup>H-NMR:  $\delta$  3.05 (dd, 1H, CH<sub>2</sub>Ar), 3.19 (dd, 1H, CH<sub>2</sub>Ar), 3.77 (m, 1H, CH<sub>2</sub>N), 4.02 (m, 1H, CH<sub>2</sub>N), 4.50 (m, 1H, CH), 7.04–7.36 (m, 5H, C<sub>6</sub>H<sub>5</sub>), 7.44–7.63 (m, 3H, C<sub>6</sub>H<sub>5</sub>), 7.98–8.08 (m, 2H, C<sub>6</sub>H<sub>5</sub> – *o*-H), 11.69 (s, 1H, NHC=O).

*1-Caproyl-4-[3-(3-chlorophenyl)-2-chloropropyl]thiosemicarbazide* (**2c**); yield 53%, m.p. 161–162°C (from toluene); Found: C, 50.89; H, 6.04; S, 8.64; C<sub>16</sub>H<sub>23</sub>Cl<sub>2</sub>N<sub>3</sub>OS requires C, 51.06; H, 6.16; S, 8.52%); <sup>1</sup>H-NMR: δ 0.88 (t, 3H, CH<sub>3</sub>), 1.20–1.40 (m, 4H, <u>CH<sub>2</sub>CH<sub>2</sub>CH<sub>3</sub>)</u>, 1.48–1.67 (m, 2H, <u>CH<sub>2</sub>CH<sub>2</sub>CH<sub>2</sub>C=O)</u>, 2.23 (t, 2H, CH<sub>2</sub>C=O), 3.01 (dd, 1H, CH<sub>2</sub>Ar, J<sub>13</sub> 8.6 Hz, J<sub>12</sub> 13.6 Hz), 3.19 (dd, 2H, CH<sub>2</sub>Ar, J<sub>13</sub> 7.0 Hz), 3.80 (dd, 1H, CH<sub>2</sub>N), 4.06 (dd, 1H, CH<sub>2</sub>N), 4.50 (m, 1H, CH), 7.20–7.45 (m, 4H, C<sub>6</sub>H<sub>4</sub>), 11.00 (s, 1H, NHC=O).

*1-Benzoyl-4-[3-(3-chlorophenyl)-2-chloropropyl]thiosemicarbazide* (**2d**); yield 46%, m.p. 188–189°C (from benzene); Found: C, 53.57; H, 4.31; S, 8.23;  $C_{17}H_{17}C_{\rm b}N_3OS$  requires C, 53.41; H, 4.48; S, 8.39%; <sup>1</sup>H-NMR: δ 3.09 (dd, 1H, CH<sub>2</sub>Ar, J<sub>13</sub> 8.0 Hz, J<sub>12</sub> 14.4 Hz), 3.21 (dd, 1H, CH<sub>2</sub>Ar, J<sub>13</sub> 6.4 Hz), 3.80 (dd, 1H, CH<sub>2</sub>N), 4.04 (dd, 1H, CH<sub>2</sub>N), 4.55 (m, 1H, CH), 7.20–7.40 (m, 4H, Ar), 7.56 (m, 3H, Ar), 8.04 (m, 2H, C<sub>6</sub>H<sub>5</sub> – *o*-H), 11.64 (s, 1H, NHC=O).

2-(2-Acylhydrazino)-5-benzyl-2-thiazolines (**3a-d**). Triethylamine (or N-methylmorpholine) (5 mmoles) was added to a solution of the corresponding thiosemicarbazide **2a-d** (2 mmoles) in acetone (5 mL) and the mixture was boiled for 30 min. After cooling water (15 mL) was added to the mixture. The precipitate was filtered, air dried and recrystallized from the appropriate solvent.

2-(2-Caproylhydrazino)-5-benzyl-2-thiazoline (**3a**); yield 86%, m.p. 156–157°C (from benzene – cyclohexane, 3:1); Found: C, 62.80; H, 7.70; S, 10.61;  $G_{6}H_{23}N_{3}OS$  requires C, 62.92; H, 7.59; S, 10.50%); <sup>1</sup>H-NMR: δ 0.90 (t, 3H, CH<sub>3</sub>), 1.18–1.38 (m, 4H, <u>CH<sub>2</sub>CH<sub>2</sub>CH<sub>3</sub>)</u>, 1.42–1.60 (m, 2H, <u>CH<sub>2</sub>CH<sub>2</sub>CH<sub>2</sub>C=O)</u>, 2.02 (t, 2H, CH<sub>2</sub>C=O), 2.92 (dd, 1H, CH<sub>2</sub>Ar, J<sub>13</sub> 9.2 Hz, J<sub>12</sub> 14.4 Hz), 3.04 (dd, 1H, CH<sub>2</sub>Ar, J<sub>13</sub> 6.8 Hz), 3.37 (dd, 1H, CH<sub>2</sub>N, J<sub>13</sub> 6.6 Hz, J<sub>12</sub> 8.0 Hz), 3.62 (dd, 1H, CH<sub>2</sub>N, J<sub>13</sub> 6.4 Hz), 3.94 (m, 1H, CH), 7.19–7.35 (m, 5H, C<sub>6</sub>H<sub>5</sub>).

2-(2-Benzoylhydrazino)-5-benzyl-2-thiazoline (**3b**); yield 56%, m.p. 143–144°C (from toluene); Found: C, 65.41; H, 5.35; S 10.11;  $C_{17}H_{17}N_3OS$  requires C, 65.57; H, 5.50; S, 10.30%); <sup>1</sup>H-NMR:  $\delta$  2.93 (dd, 1H, CH<sub>2</sub>Ar, J<sub>13</sub> 8.6 Hz, J<sub>12</sub> 14.0 Hz), 3.06 (dd, 1H, CH<sub>2</sub>Ar, J<sub>13</sub> 6.0 Hz), 3.40 (dd, 1H, CH<sub>2</sub>N, J<sub>13</sub> 6.4 Hz, J<sub>12</sub> 11.2 Hz), 3.66 (dd, 1H, CH<sub>2</sub>N, J<sub>13</sub> 7.0 Hz), 3.98 (m, 1H, CH), 7.10–7.33 (m, 5H, C<sub>6</sub>H<sub>5</sub>), 7.38–7.48 (m, 3H, C<sub>6</sub>H<sub>5</sub>), 7.77–7.87 (m, 2H, C<sub>6</sub>H<sub>5</sub> – *o*-H).

2-(2-Caproylhydrazino)-5-(3-chlorobenzyl)-2-thiazoline (**3c**); yield 69%, m.p. 149–150°C (from petroleum ether – benzene, 1:5); Found: C, 56.74; H, 6.68; S, 9.33; C<sub>16</sub>H<sub>22</sub>ClN<sub>3</sub>OS requires C, 56.54; H, 6.52; S, 9.43%); <sup>1</sup>H-NMR: δ 0.89 (t, 3H, CH<sub>3</sub>), 1.21–1.37 (m, 4H, <u>CH<sub>2</sub>CH<sub>2</sub>CH<sub>3</sub>)</u>, 1.45–1.60 (m, 2H, <u>CH<sub>2</sub>CH<sub>2</sub>CH<sub>2</sub>C=O)</u>, 2.03 (t, 2H, CH<sub>2</sub>C=O), 2.88 (dd, 1H, CH<sub>2</sub>Ar, J<sub>13</sub> 8.2 Hz, J<sub>12</sub> 13.6 Hz), 3.05 (dd, 1H, CH<sub>2</sub>Ar, J<sub>13</sub> 6.4 Hz), 3.38 (dd, 1H, CH<sub>2</sub>N, J<sub>13</sub> 5.4 Hz, J<sub>12</sub> 10.4 Hz), 3.63 (dd, 2H, CH<sub>2</sub>N, J<sub>13</sub> 6.6 Hz), 3.97 (m, 1H, CH), 7.16–7.36 (m, 4H, C<sub>6</sub>H<sub>4</sub>).

2-(2-Benzoylhydrazino)-5-(3-chlorobenzyl)-2-thiazoline (**3d**); yield 56%, m.p. 176–177°C (from toluene); Found : C, 59.21; H, 4.44; S, 9.37; G<sub>7</sub>H<sub>16</sub>ClN<sub>3</sub>OS requires C, 59.04; H, 4.66; S, 9.27%); <sup>1</sup>H-NMR: δ 2.92 (dd, 1H, CH<sub>2</sub>Ar, J<sub>13</sub> 8.0 Hz, J<sub>12</sub> 14.4 Hz), 3.08 (dd, 2H, CH<sub>2</sub>Ar, J<sub>13</sub> 6.2 Hz), 3.41 (dd,

1H, CH<sub>2</sub>N,  $J_{I3}$  5.6 Hz,  $J_{I2}$  10.2 Hz), 3.66 (dd, 1H, CH<sub>2</sub>N,  $J_{I3}$  5.8 Hz), 4.01 (m, 1H, CH), 7.15–7.50 (m, 7H, Ar), 7.78–7.88 (m, 2H, C<sub>6</sub>H<sub>5</sub> – *o*-H).

## **References and Notes**

- 1. Heterocyclic Compounds; Elderfield, R. C., ed.; Moscow, 1961; Vol. 5, pp 531-544.
- 2. Staninets, V. I.; Shilov, Ye. A. Addition Reactions with intramolecular ring closure. *Uspekhi Khimii* (*Chem. Rev. USSR*) **1971**, *40*, 491-512.
- 3. Tkachenko, S. E.; Pushin, A. N.; Fedoseev, V. M. Course of the addition of amines to 2,3dibromopropyl isothiocyanate. *J. Gen. Chem. USSR* **1987**, *57*, 2146-2147.
- 4. Obushak, N. D.; Karpyak, V. V.; Ganushchak, N. I.; Koval'chuk, E. P.; Tikhonov, V. P. Chloroarylation of allyl compounds. *Russ. J. Org. Chem.* **1993**, *29*, 1149-1156.
- Obushak, M. D.; Karpyak, V. V.; Ganushchak, M. I. Synthesis of Heterocycles on the Basis of Anionoarylation Products of Unsaturated Compounds. 6. Halogenoarylation of Allyl Isothiocyanate: Synthesis of 2,5-Disubstituted 2-Thiazolines. *Heteroatom Chem.* 1999, 10, 517-525.
- 6. Karpyak, V. V.; Obushak, N. D.; Ganushchak, N. I. Preparation of 2,5-disubstituted 2-thiazolines. *Chem. Heterocycl. Compds.* **1997**, 1278-1279.

Sample Availability. Compounds 1-3 are available from the authors.

© 2003 by MDPI (http://www.mdpi.org). Reproduction is permitted for noncommercial purposes.