

ISSN 1420-3049

## Short communication

## Synthesis of 1,2,3,6-Tetrahydrophosphinine 1-Oxides by Regioselective Reduction of 1,2-Dihydrophosphinine 1-Oxides\*

György Keglevich,<sup>a</sup> Kálmán Újszászy,<sup>b</sup> Krisztina Ludányi,<sup>c</sup> Áron Szöllősy<sup>d</sup> and László Tôke<sup>a</sup>

<sup>a</sup> Department of Organic Chemical Technology, Technical University of Budapest, 1521 Budapest, Hungary Tel.+36-1-463-1269; Fax +36-1-463-3648 (keglevich@oct.bme.hu)

<sup>b</sup> EGIS Pharmaceuticals, 1475 Budapest, Hungary

<sup>c</sup> Central Research Institute of Chemistry for Hungarian Academy of Sciences, 1525 Budapest, Hungary

<sup>d</sup> Department of General and Analytical Chemistry, Technical University of Budapest, 1521 Budapest, Hungary

Received: 20 October 1996 / Accepted: 25 October 1996 / Published: 25 February 1997

**Abstract:** Synthesis of 1,2,3,6-tetrahydrophosphinine 1-oxides by regioselective reduction of 1,2-dihydrophosphinine 1-oxides was reported in this communication.

Keywords: Dihydrophosphine, tetrahydrophosphine, reduction, regioselectivity, hydroboration.

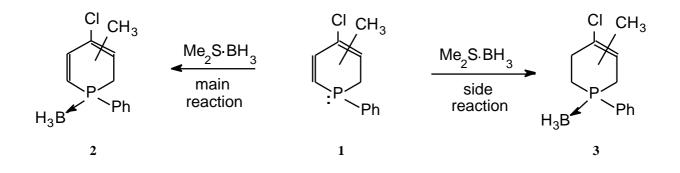
The formation of unsaturated phosphine-borane complexes from the corresponding phosphines and the dimethylsulfide borane (BMS) reagent may be accompanied by reductive side-reactions giving rise to saturated derivatives. Thus, the preparation of dihydrophosphinine borane 2 from dihydrophosphinine 1 and the BMS reagent was complicated by the formation of tetrahydro derivative 3 (Scheme 1) [1]. The similar synthesis of phosphepine borane 5 was not only accompanied by the formation of the dihydrophosphepine (6), but also by that of the tetrahydro derivative (7) (Scheme 2) [1]. The product compositions were summarized in the Table.

The reducing ability of the BMS reagent is of wider applicability, as was also suitable for the conversion of the dihydrophosphinine oxides (8) to the corresponding tetrahydro derivatives (9) (Scheme 3).

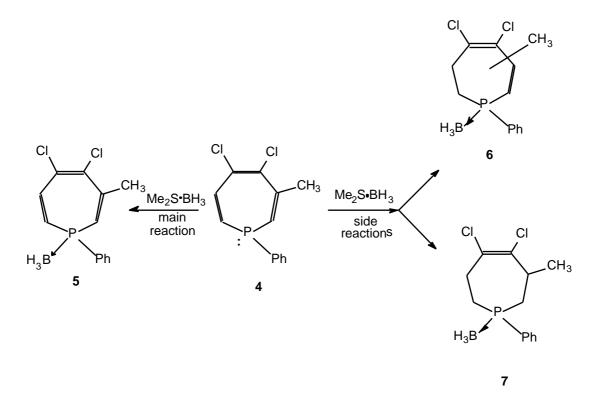
The reductions were complete after stirring at  $24-40^{\circ}$ C for 20–30 hr followed by hydrolysis. Starting from the isomeric mixture (**A** and **B**) of the dihydrophosphinine (**8**), the products (**9**) also consisted of two double-bond isomers (**A** and **B**). Isomer **B** was the mixture of two diastereoisomers. After purification by column chromatography, the isolated yield of the reduced product (**9A** and **9B**) fell in the range of 22-61%.

\* Presented at the Joint 12th Symposium on the Chemistry of Heterocyclic Compounds and the 6th Blue Danube Symposium on Heterocyclic Chemistry, Brno, Czech Republic, September 1–4, 1996.

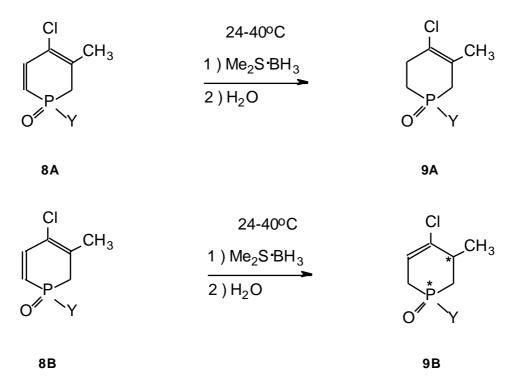
© 1997 MDPI. All rights reserved







Scheme 2.



Y = Ph (a), Me (b), n-Bu (c), MeO (d), EtO (e)

## Scheme 3.

 Table 1. Product compositions of the phosphine-BMS reactions.

Starting material	Products (%)
1	<b>2</b> (90), <b>3</b> (10)
4	<b>5</b> (60), <b>6</b> (22), <b>7</b> (18)

The reduction probably takes place through hydroboration of the , -double bond of **8**. The intermediate so formed must be very unstable, as we could not determine it by means of spectroscopy.

The selectivity of the reduction was assumed to be due to steric and electronic factors. Detailed results will be reported elsewhere [2]. Acknowledgement: The authors thank the OTKA support of this work (Grant No. T 014917).

## References

- Keglevich, Gy.; Újszászy, K.; Szölôssy, Á.; Ludányi, K.; Tôke, L. J Organomet. Chem. **1996**, *516*, 139.
- Keglevich, Gy.; Újszászy, K.; Szölôssy, Á.; Ludányi, K.; Tôke, L. submitted for publication, 1996.

*Sample Availability:* Supporting sample **9Aa**, MDPI 4684, is available from MDPI.